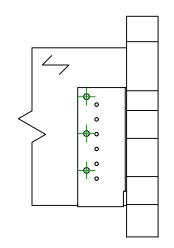
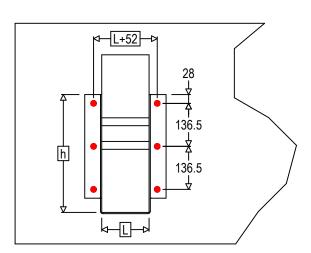


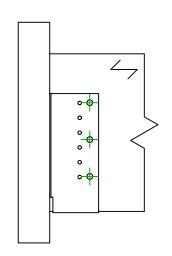
Fastening pattern



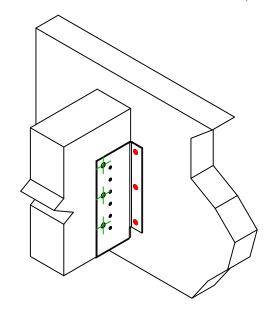
Item	=	GBE900		
Fasteners		Timber to rigid support	Joist to beam	
Type of fastening		Fixing on rigid support		







h = (900 - L) / 2



Header Fastener(s)	Symbol	Fasteners	Fasteners	Qty	
		FM753 ◎ □ □ □ □	FM 753 EVO M16X110/5	6	
		LMAS (LMASM16		
		-	-		
Joist Fastener(s)	Symbol	Fasteners	Fasteners	Qty	
	ϕ	BSH O E E	BSH16	3	
		-	-		